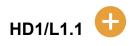
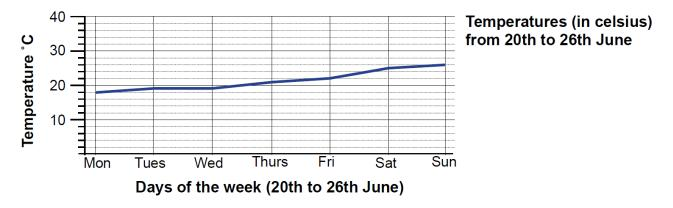
## Skillswise



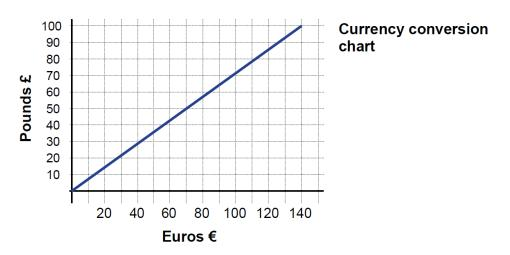
## **Reading line graphs**



Use the temperature chart to answers questions 1 to 4.

- 1. Which day was the warmest?
- 2. Which was the coldest?
- 3. What was the temperature on Saturday?
- 4. When was the biggest change in temperature?

Use this currency conversion chart to answer questions 5 to 8. **The chart shows pounds (£) and euros (€)** 



- 5. About how many euros will I get for these amounts: £25, £50, £70, £100?
- 6. About how many pounds will I get for these amounts: €25, €50, €70, €100?
- 7. I exchanged £100 into euros. On my holiday I spent €110 altogether. When I got home I exchanged the money left over back into pounds. Using the conversion chart about how much money did I get back?